

DE{CODE} 20 23

THE VIRTUAL DEVELOPER CONFERENCE







WooCommerce reporting with New Relic



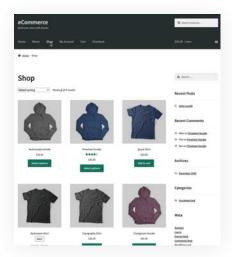
Damien DeHart

MSP Partner Engineer, **Team Lead New Relic**

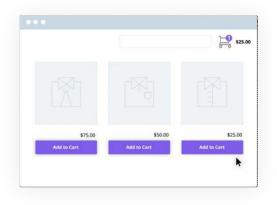


Joshua Dailey

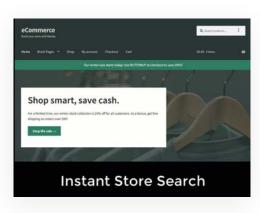
Product Marketing Manager **WP Engine**



EverCache® for WooCommerce



Live Cart



Instant Store Search

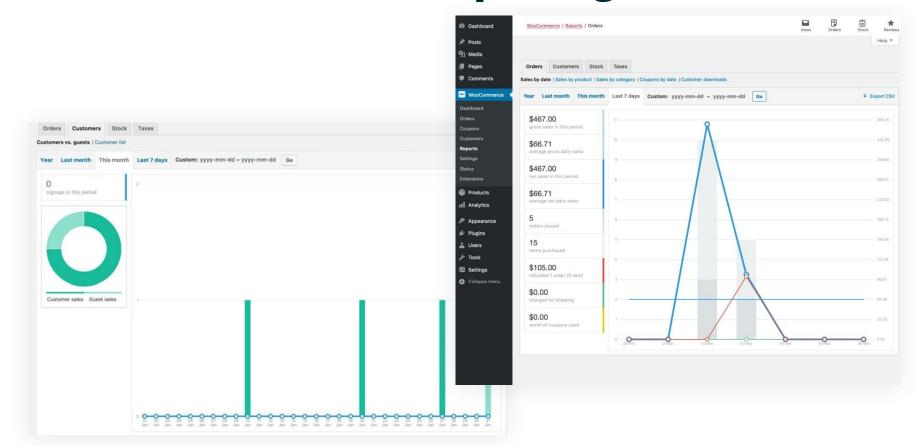
And more...







WooCommerce Basic Reporting









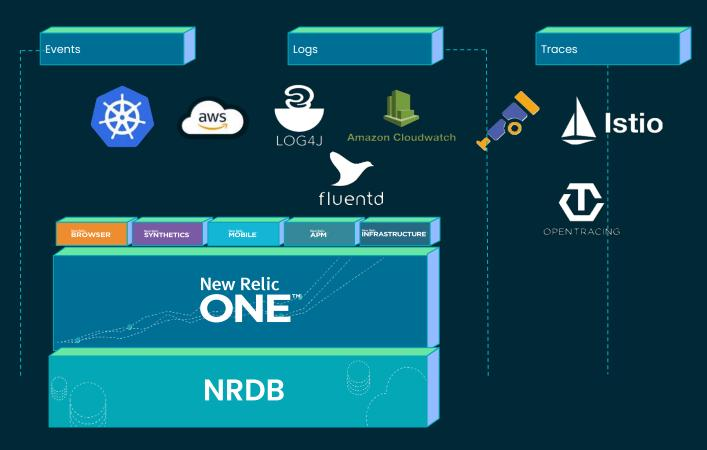
- 1. Customer acquisition and retention
- 2. Performance bottlenecks
- 3. Marketing campaigns
- 4. Sales and conversions
- 5. Reducing expenses
- 6. Increasing your bottom line





The New Relic Platform



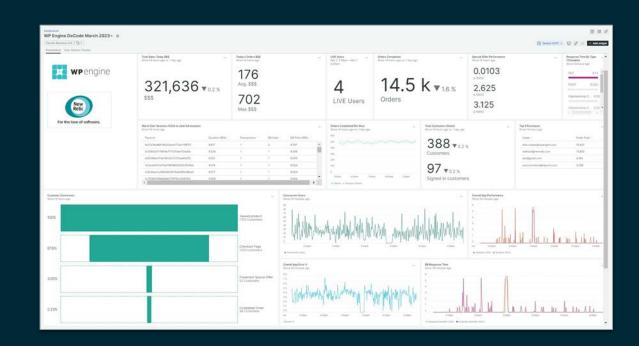






WooCommerce Reporting Dashboard

- Keep an eye on your most critical performance metrics quickly by adding them to a custom dashboard.
- Build ANY dashboard you want with ANY data you want – no coding involved.
- Diagnose problems faster and enhance collaboration across teams.
- Make data-driven decisions to optimize your business and operations.







Behind the Scenes

10 11 12

13

16

17

18

19

20

21

22

23

24

25

26

27

28

29

30 31

32

33

34

35

36 37

38

39

40 41 42

47

49 50

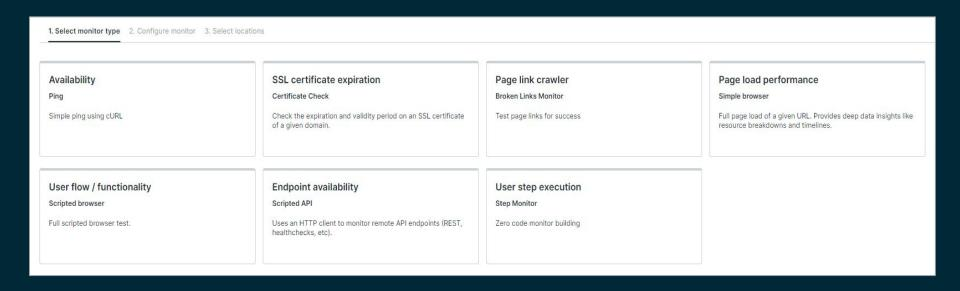
- Custom Attributes in WP.
- Not limited to parameters shown.
- Can also include any data point captured within your application.
- Extends New Relic to provide business context within the UI and data layer.

```
//.******************
// New Relic --> Woo Commerce Goodies
add action( 'woocommerce applied coupon', 'coupon', 10, 3);
function coupon() {
  *** $test = 'coupon':
  newrelic name transaction("CouponApplied");
   ...echo("<script>console.log('NR.-.Renamed.New.Relic.Transaction.to.Coupon:."...$test..");</script>");</script>");</script>");</script>");</script>");</script>");</script>");</script>");</script>");</script>");</script>");</script>");</script>");</script>");</script>");</script>");</script>");</script>");</script>");</script>");</script>");</script>");</script>");</script>");</script>");</script>");</script>");</script>");</script>");</script>");</script>");</script>");</script>");</script>");</script>");</script>");</script>");</script>");</script>");</script>");</script>");</script>");</script>");</script>");</script>");</script>");</script>");</script>");</script>");</script>");</script>");</script>");</script>");</script>");</script>");</script>");</script>");</script>");</script>");</script>");</script>");</script>");</script>");</script>");</script>");</script>");</script>");</script>");</script>");</script>");</script>");</script>");</script>");</script>");</script>");</script>");</script>");</script>");</script>");</script>");</script>");</script>");</script>");</script>");</script>");</script>");</script>");</script>");</script>");</script>");</script>");</script>");</script>");</script>");</script>");</script>");</script>");</script>");</script>");</script>");</script>");</script>");</script>");</script>");</script>");</script>");</script>");</script>");</script>");</script>");</script>");</script>");</script>");</script>");</script>");</script>");</script>");</script>");</script>");</script>");</script>");</script>");</script>");</script>");</script>");</script>");</script>");</script>");</script>");</script>");</script>");</script>");</script>");</script>");</script>");</script>");</script>");</script>");</script>");</script>");</script>");</script>");</script>");</script>");</script>");</script>");</script>");</script>");</script>");</script>");</script>");</script>");</script>");</script>");</script>");</script>");</script>");</script>");</script>");</script>");</script>");</script>");</scrip
//.*******
add action('woocommerce thankyou', 'send to nr', 10, 1);
function send_to_nr( $order_id ) {
 · · · if ( ! $order_id )
  ····return;
   · · // Getting an instance of the order object
    $order = wc_get_order( $order_id );
   · · // grab the order total
    $order_total = $order->get_total();
   · · // grab line items from the order
   //$line_items = $order->get_items();
   //Grab Billing Email
     $order_email = $order->get_billing_email();
    //Setting count variable for item count
    $item count = 0;
   ... // Loop over line items to get product
   foreach ( $order->get items() as $item id => $item ) {
            ···// This will be a product
                         $product = $item->get_product();
                    ···//get product id
                         $product_name = $product->get_id();
                   //use id to get name
                         $product_name = $item->get_name();
                    $total = $order->get_line_total( $item, true, true );
                   if ( $total > 0 ) {
                                    #$quantity = $item->get_quantity();
                                    $products[$product_name] = $product_name;
                                    $item count++;
 ····if·(extension loaded('newrelic')) ·{·//·Ensure·PHP·agent·is·available
                newrelic name transaction("Successful Checkout");
                 newrelic add custom parameter ('order email', $order email);
                 newrelic add custom parameter ('totalItems in cart', $item count);
                newrelic add custom parameter ('products', $products);
 ·····newrelic add custom parameter ('order total', $order total);
```



New Relic Synthetics for e-Commerce

Included in Performance Monitoring package on WP Engine!







Demo time!

Learn more about how New Relic supercharges your eCommerce

New Relic documentation

Explore what's possible with New Relic Dashboards

Explore and correlate your data with tailored, user-friendly charts, and quickly learn the state of your eCommerce applications for faster, more efficient troubleshooting.

Read more.

WP Engine +New Relic partnership

Learn about New Relic's use within WordPress


Chat into Support or email your WPE account manager to hear how New Relic can work with your WordPress sites.

Reach out to WP Engine.

Ask questions in chat!

We're in chat ready to answer questions

Feel free to ask about WP Engine's eCommerce solutions or New Relic dashboards and Synthetics.











Thank you.

Damien DeHart

MSP Partner Engineer, Team Lead New Relic

Joshua Dailey

Product Marketing Manager **WP Engine**